

22-23 Climate Survey for Campus-based Staff

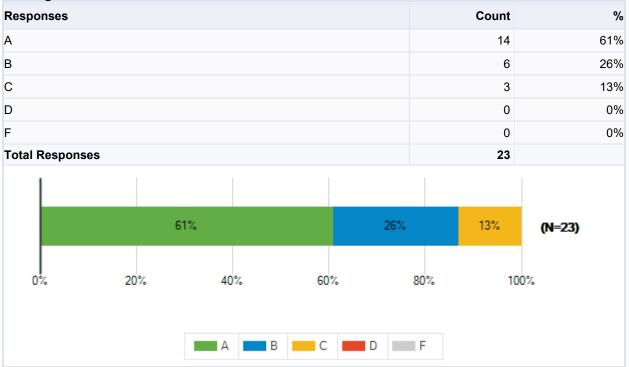
Survey Results

Roberts Middle School

Lamar Consolidated ISD February 1 - 22, 2023



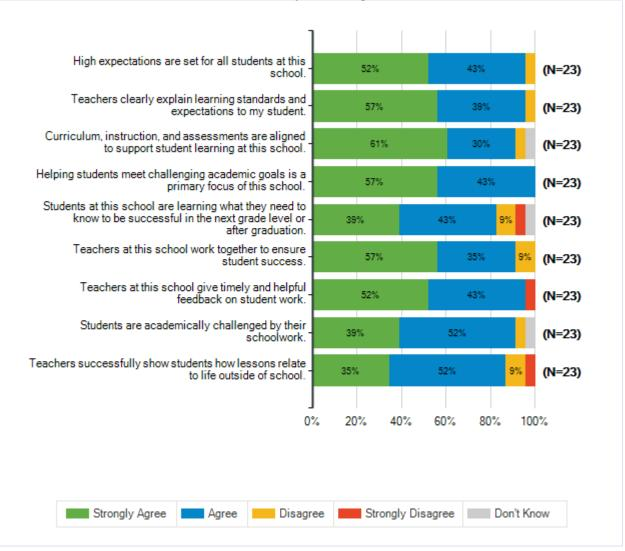
Students receive grades of A, B, C, D or F to report the quality of their work. What grade would you give the overall quality of the education at your school? On this scale, A represents outstanding, C is average and F is failing.



How strongly do you agree or disagree with each of the following statements?

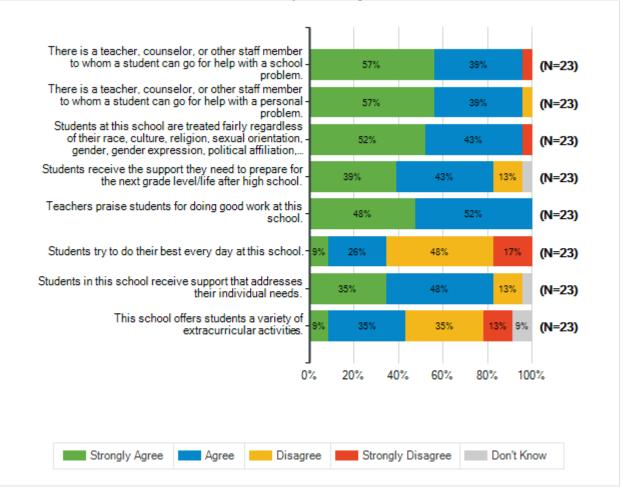
Below are statements about the quality of education your students receive at this school. As you respond, please think about your experiences this school year.

		Strongly Agree	Agree	Disagree	Strongly Disagree	Don't Know	Total Responses
	High expectations are set for	12	10	1	0	0	
(a)	High expectations are set for all students at this school.	52%	43%	4%	0%	0%	23
	Teachers clearly explain	13	9	1	0	0	
(b)	learning standards and expectations to my student.	57%	39%	4%	0%	0%	23
	Curriculum, instruction, and assessments are aligned to	14	7	1	0	1	
(c)	support student learning at this school.	61%	30%	4%	0%	4%	23
	Helping students meet	13	10	0	0	0	
(d)	challenging academic goals is a primary focus of this school.	57%	43%	0%	0%	0%	23
	Students at this school are learning what they need to	9	10	2	1	1	
(e)	know to be successful in the next grade level or after graduation.	39%	43%	9%	4%	4%	23
	Teachers at this school work	13	8	2	0	0	
(f)	together to ensure student success.	57%	35%	9%	0%	0%	23
	Teachers at this school give	12	10	0	1	0	
(g)	timely and helpful feedback on student work.	52%	43%	0%	4%	0%	23
	Students are academically	9	12	1	0	1	
(h)	challenged by their schoolwork.	39%	52%	4%	0%	4%	23
	Teachers successfully show	8	12	2	1	0	
(i)	students how lessons relate to life outside of school.	35%	52%	9%	4%	0%	23

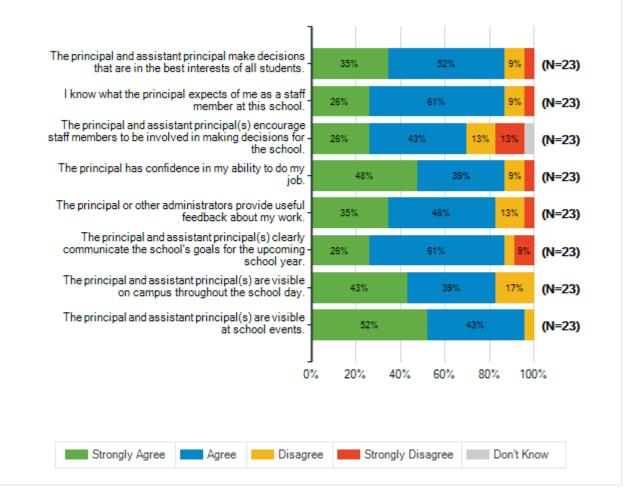


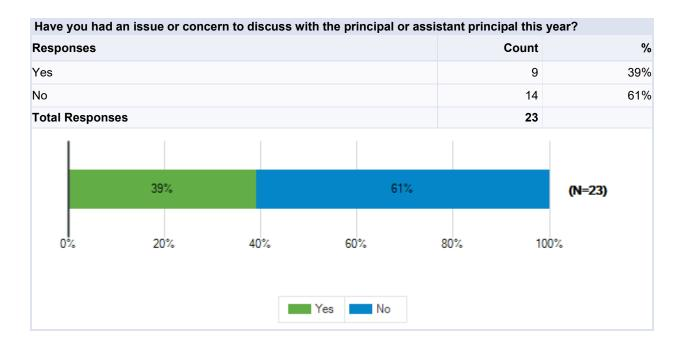
How strongly do you agree or disagree with each of the following statements?

		Strongly Agree	Agree	Disagree	Strongly Disagree	Don't Know	Total Responses
	There is a teacher, counselor,		9	0	1	0	Responses
(a)	or other staff member to whom a student can go for help with a school problem.	57%	39%	0%	4%	0%	23
	There is a teacher, counselor, or other staff member to	13	9	1	0	0	
(b)	whom a student can go for help with a personal problem.	57%	39%	4%	0%	0%	23
	Students at this school are treated fairly regardless of their race, culture, religion,	12	10	0	1	0	
(c)	sexual orientation, gender, gender expression, political affiliation, physical appearance or ability.	52%	43%	0%	4%	0%	23
	Students receive the support they need to prepare for the	9	10	3	0	1	
(d)	next grade level/life after high school.	39%	43%	13%	0%	4%	23
	Teachers praise students for	11	12	0	0	0	
(e)	doing good work at this school.	48%	52%	0%	0%	0%	23
		2	6	11	4	0	
(f)	Students try to do their best every day at this school.	9%	26%	48%	17%	0%	23
	Students in this school receive support that	8	11	3	0	1	
(g)	addresses their individual needs.	35%	48%	13%	0%	4%	23
	This school offers students a	2	8	8	3	2	
(h)	variety of extracurricular activities.	9%	35%	35%	13%	9%	23



	periences this school year.	Ofware all -			Church will be		Tatal
		Strongly Agree	Agree	Disagree	Strongly Disagree	Don't Know	Total Responses
	The principal and assistant principal make decisions that are in the best interests of all	8	12	2	1	0	
(a)	are in the best interests of all students.	35%	52%	9%	4%	0%	23
	I know what the principal	6	14	2	1	0	
(b)	expects of me as a staff member at this school.	26%	61%	9%	4%	0%	23
	The principal and assistant principal(s) encourage staff	6	10	3	3	1	
(c)	members to be involved in making decisions for the school.	26%	43%	13%	13%	4%	23
	The principal has confidence	11	9	2	1	0	
(d)	in my ability to do my job.	48%	39%	9%	4%	0%	23
	The principal or other	8	11	3	1	0	
e)	administrators provide useful feedback about my work.	35%	48%	13%	4%	0%	23
	The principal and assistant principal(s) clearly	6	14	1	2	0	
(f)	communicate the school's goals for the upcoming school year.	26%	61%	4%	9%	0%	23
	The principal and assistant principal(s) are visible on campus throughout the	10	9	4	0	0	
(g)	campus throughout the school day.	43%	39%	17%	0%	0%	23
	The principal and assistant	12	10	1	0	0	
(h)	principal(s) are visible at school events.	52%	43%	4%	0%	0%	23



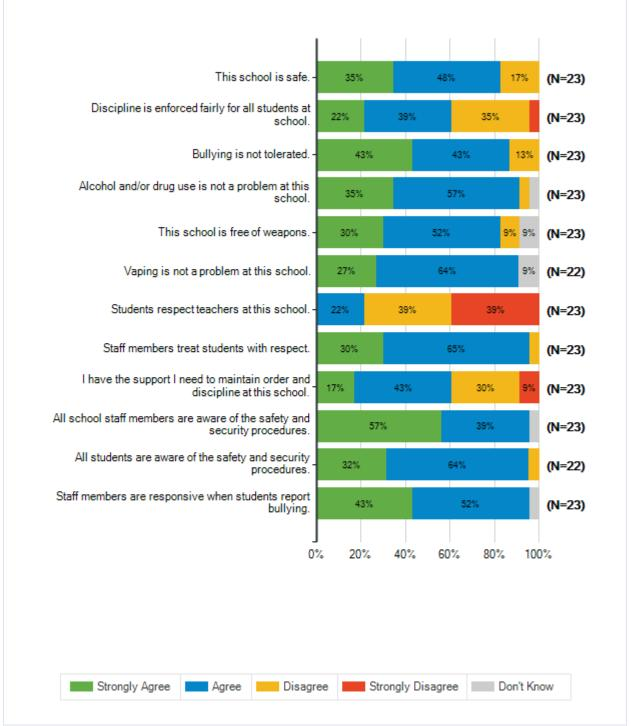


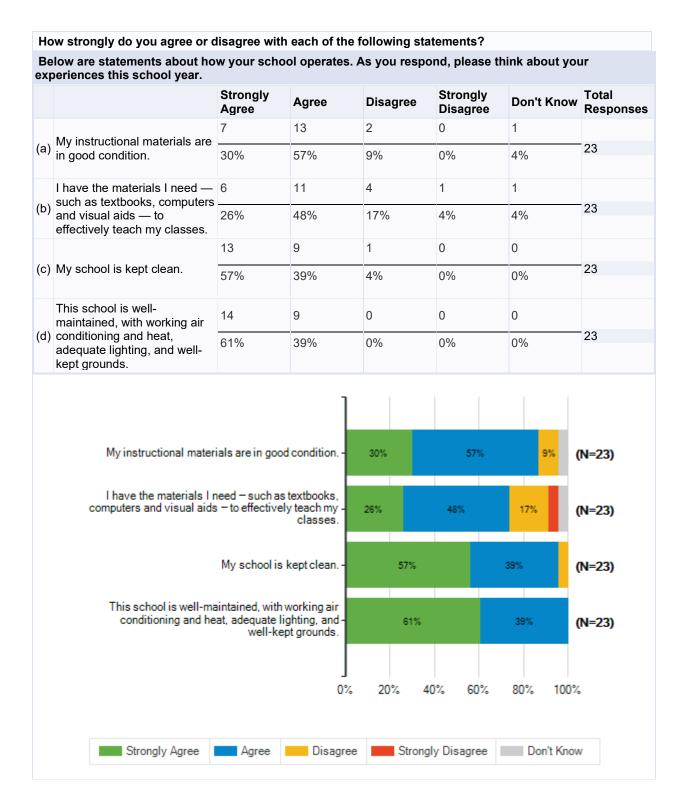
WI	nen you have had an issue o	r concern to	o discuss wit	h a school a	dministra	tor		
		Strongly Agree	Agree	Disagree	Strong Disag		Don't Know	v Total Responses
	he er ehe wee evellehte te	5	3	1	0		0	
(a)	he or she was available to talk to you.	56%	33%	11%	0%		0%	9
	he or she was courteous	5	2	2	0		0	
b)	and listened to your concerns.	56%	22%	22%	0%		0%	9
	he or she responded to	5	2	2	0		0	
(c)	your concerns in a professional manner.	56%	22%	22%	0%		0%	9
	he or the reached your	3	1	4	0		0	
(d)	he or she resolved your concerns.	38%	13%	50%	0%		0%	8
								(1 3)
	he or she wa	as available to	o talk to you	56%		331	6 <mark>11%</mark>	(N=9)
	he or she was court	teous and liste	ened to your _ concerns.	56%		22%	22%	(N=9)
	he or she respon	ded to your co professio	oncerns in a onal manner.	56%		22%	22%	(N=9)
	he or sh	e resolved you	ur concerns	38%	13%	5	0%	(N=8)
			0%	20%	40%	-ne/	0.0% 100	07
			0%	20%	40% 6	60%	80% 100	/0

		Strongly Agree	Agree	Disagree	Strongly Disagree	Don't Know	Total Response
	I regularly communicate with	7	12	2	0	2	
a)	parents about their child's academic achievements.	30%	52%	9%	0%	9%	23
	Parents support me when	5	14	2	0	2	
b)	addressing an academic problem with their child.	22%	61%	9%	0%	9%	23
	Parents support me when	2	13	6	0	2	
c)	addressing a behavior problem with their child.	9%	57%	26%	0%	9%	23
	Parent input about student	7	11	2	1	2	
d)	learning needs is respected and valued at this school.	30%	48%	9%	4%	9%	23
	Parent input is used to	4	8	5	1	4	
e)	improve instruction at this school.	18%	36%	23%	5%	18%	22
	l regularly communica child's	te with parents academic acl	s about their _ hievements.	30%	52%	<mark>9%</mark> 9% (N=23)
F	arents support me when address	ing an acader wit	mic problem h their child.	22%	61%	<mark>9%</mark> 9% (N=23)
	Parents support me when addre	ssing a behav with	vior problem h their child s	% 57	%	26% 9% (N=23)
	Parent input about student lea	arning needs i and valued at		30%	48%	<mark>9%</mark> 9% (N=23)
	Parent input is used to i	improve instru	uction at this school.	18% 36	% 23%	18% (N=22)
			0%	20% 4	0% 60%	80% 100%	

How strongly do you agree or disagree with each of the following statements? Below are statements related to safety and behavior. As you respond, please think about your experiences

		Strongly Agree	Agree	Disagree	Strongly Disagree	Don't Know	Total Responses
		8	11	4	0	0	
(a)	This school is safe.	35%	48%	17%	0%	0%	23
	Discipline is enforced fairly for	5	9	8	1	0	
b)	all students at school.	22%	39%	35%	4%	0%	23
		10	10	3	0	0	
(c)	Bullying is not tolerated.	43%	43%	13%	0%	0%	23
	Alcohol and/or drug use is not	8	13	1	0	1	
(d)	Alcohol and/or drug use is not a problem at this school.	35%	57%	4%	0%	4%	23
	This school is free of	7	12	2	0	2	
(e)	weapons.	30%	52%	9%	0%	9%	23
	Vaning is not a problem at	6	14	0	0	2	
(f)	/aping is not a problem at his school.	27%	64%	0%	0%	9%	22
	Students respect teachers at	0	5	9	9	0	
g)	this school.	0%	22%	39%	39%	0%	23
	Staff members treat students	7	15	1	0	0	
(h)	with respect.	30%	65%	4%	0%	0%	23
	I have the support I need to	4	10	7	2	0	
(i)	maintain order and discipline at this school.	17%	43%	30%	9%	0%	23
	All school staff members are	13	9	0	0	1	
(j)	aware of the safety and security procedures.	57%	39%	0%	0%	4%	23
	All students are aware of the	7	14	1	0	0	
(k)	safety and security procedures.	32%	64%	5%	0%	0%	22
	Staff members are	10	12	0	0	1	
(I)	responsive when students report bullying.	43%	52%	0%	0%	4%	23





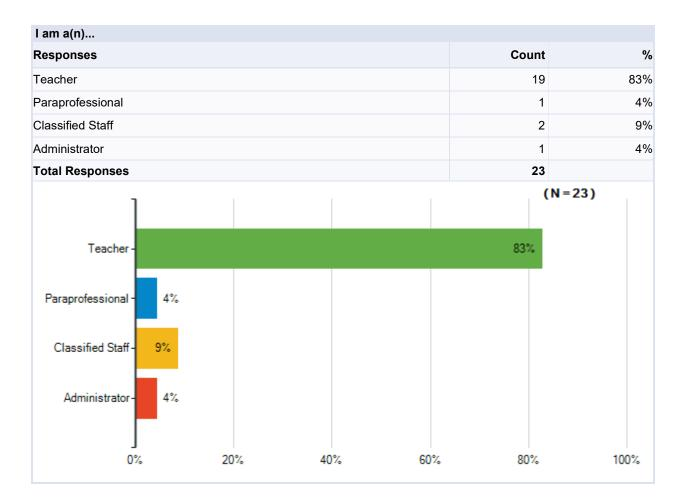
		Strongly Agree	Agree	Disagree	Strongly Disagree	Don't Know	Total Responses
	Collaboration is encouraged	12	10	1	0	0	
(a)	among teachers and staff at this school.	52%	43%	4%	0%	0%	23
	I feel respected and	10	9	3	1	0	
(b)	supported by the principal and other administrators at this school.	43%	39%	13%	4%	0%	23
	I feel respected and	11	10	1	1	0	
(c)	supported by other teachers at this school.	48%	43%	4%	4%	0%	23
		8	11	4	0	0	
(d)	I enjoy working at this school.	35%	48%	17%	0%	0%	23
	-		this school.	52%		43% (N=23)
	Collaboration is encouraged			52%		43%	(N=23)
	l feel respected and supp other adn	orted by the p ninistrators at	rincipal and this school.	43%	39%	13% ((N=23)
	I feel respected and supp	orted by other	teachers at this school.	48%	435	%	(N=23)
	l enj	oy working at	tthis school	35%	48%	17% (N=23)
			0%	20% 4	10% 60%	80% 100%	

Ho	w strongly do you agree or d	lisagree witl	h each of the	e following sta	atements?		
	low are additional statement s school year.	s about staf	f support. A	s you respond	d, please thin	k about your o	experiences
		Strongly Agree	Agree	Disagree	Strongly Disagree	Don't Know	Total Responses
	There is someone I can go to in my department/school to	16	6	1	0	0	
(a)	help me with a school problem.	70%	26%	4%	0%	0%	23
	There is someone I can go to	13	8	1	0	1	
(b)	in my school/district to help me with a personal problem.	57%	35%	4%	0%	4%	23
	My principal/direct supervisor	10	9	4	0	0	
(c)	interacts with me on a regular basis.	43%	39%	17%	0%	0%	23
		10	10	3	0	0	
(d)	My principal/direct supervisor is available when needed.	43%	43%	13%	0%	0%	23
		9	12	2	0	0	
(e)	I ask for help when I need it.	39%	52%	9%	0%	0%	23
	There is someone I can go to to help n	in my departn ne with a scho	nent/school ol problem.	70%	6	26% (N=23)
	There is someone I can go		ol/district to	57%		35%	(N=23)
	My principal/direct supervis		vith me on a gular basis.	43%	39%	17%	(N=23)
	My principal/direct sup	ervisor is ava	ilable when needed.	43%	43%	13% ((N=23)
	l as	sk for help wh	en Ineedit	39%	52%	<mark>9%</mark> (N=23)
) 0%	s 20% 4	40% 60%	80% 100%	\$
	Strongly Agree	Agree	Disagre	e Strong	gly Disagree	Don't Knov	v

		Strongly Agree	Agree	Disagree	Strongly Disagree	Don't Know	Total Responses
	LCISD offers quality	4	14	3	2	0	
a)	professional development opportunities.	17%	61%	13%	9%	0%	23
	I have been provided with professional development opportunities and/or training	5	13	2	2	0	
b)	to meet the current requirements and expectations of my job.	23%	59%	9%	9%	0%	22
	I feel propored to meet the	6	15	0	1	0	
(c)	I feel prepared to meet the needs of my students.	27%	68%	0%	5%	0%	22
	I am provided resources to	3	13	6	0	1	
d)	meet the needs of my students.	13%	57%	26%	0%	4%	23
	LCISD offers quality I have been provided with opportunities and/or t requirements a	o professional o raining to mee	pportunities. levelopment t the current -	23%	61% 59%		N=23) N=22)
	I feel prepared to meet			27%	68%	(N=22)
	I am provided resource	s to meet the	needs of my students.	3%	57%	26% (N=23)

		Strongly Agree	Agree	Disagree	Strongly Disagree	Don't Know	Total Responses
	All students have equitable	10	11	0	1	1	
a)	access and opportunity to succeed.	43%	48%	0%	4%	4%	23
	The district distributes	7	11	1	2	2	
b)	resources equitably to all schools in the district.	30%	48%	4%	9%	9%	23
	The district equitably	9	11	0	1	2	
(c)	represents students and families of diverse backgrounds.	39%	48%	0%	4%	9%	23
	The district treats students	8	13	0	1	1	
d)	equitably.	35%	57%	0%	4%	4%	23
	Curriculum materials are	8	10	3	0	2	
e)	culturally diverse.	35%	43%	13%	0%	9%	23
	All students have equitable	access and o	pportunity to succeed.	43%	48%		N=23)
	The district distribute	s resources eo schools in	uitably to all the district.	30%	48%	9% 9% (N=23)
	The district equitab familie	ly represents s es of diverse b	students and ackgrounds.	39%	48%	9% (N=23)
	The distric	t treats studer	its equitably	35%	57%		N=23)
	Curriculum mate	rials are cultu	rally diverse	35%	43%	13% 9% (N=23)
]	-			
			0%	20% 4	40% 60%	80% 100%	,

		Strongly Agree	Agree	Disagree	Strongly Disagree	Don't Know	Total Responses
	School leaders and staff at	12	10	1	0	0	
a)	my student's school are welcoming to families of all cultures.	52%	43%	4%	0%	0%	23
	School leaders and staff at my student's school are	9	13	1	0	0	
b)	welcoming to families of all economic backgrounds.	39%	57%	4%	0%	0%	23
	School leaders and staff at my student's school are	10	12	1	0	0	
c)	welcoming to families of all races/ethnicities.	43%	52%	4%	0%	0%	23
	School leaders and staff at my student's school are	10	10	2	0	1	
d)	welcoming to families of all religions.	43%	43%	9%	0%	4%	23
	School leaders and staff at my student's school are	10	12	1	0	0	
e)	welcoming to families who speak languages other than English.	43%	52%	4%	0%	0%	23
	School leaders and staff welcoming	at my student's to families of	s school are _ all cultures.	52%		43%	N=23)
	School leaders and staff welcoming to families of a	at my student's Il economic ba	s school are ackgrounds.	39%	57%		(N=23)
	School leaders and staff welcoming to famil			43%	52	%	(N=23)
	School leaders and staff welcoming	at my student's to families of a		43%	43%	<mark>9%</mark> ((N=23)
	School leaders and staff welcoming to families who sp	at my student's beak language	s school are s other than - English.	43%	52	%	N=23)
			0%	. 20% 4	10% 60%	80% 100%	
			0%	20/6 4	ru /o 00 /o	00% 1004	, ,

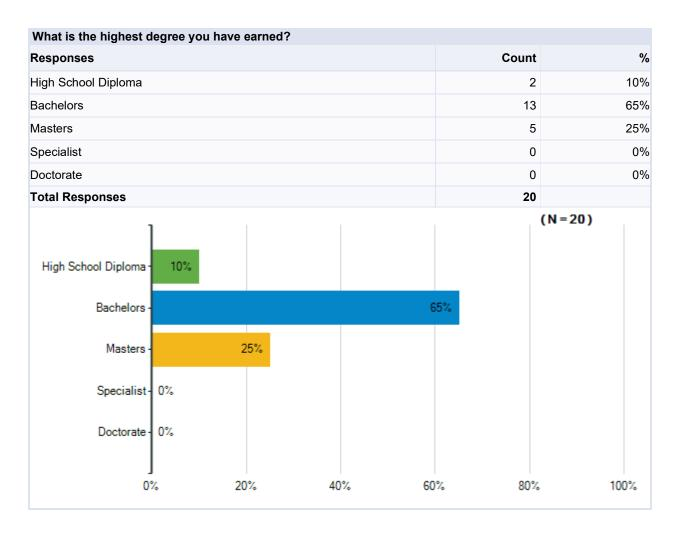


What grade level(s) do you	teach?				
Responses				Count	%
Pre-Kindergarten				0	0%
Kindergarten				0	0%
Grade 1				0	0%
Grade 2				0	0%
Grade 3				0	0%
Grade 4				0	0%
Grade 5				0	0%
Grade 6				18	100%
Grade 7				0	0%
Grade 8				0	0%
Grade 9				0	0%
Grade 10				0	0%
Grade 11				0	0%
Grade 12				0	0%
Total Unique Responses				18	
Total Responses				18	
Pre-Kindergarten - Kindergarten - Grade 1 - Grade 2 - 0% Grade 3 - 0% Grade 4 - 0% Grade 5 - 0%				(N =	= 18)
Grade 6 - Grade 7 - 0% Grade 8 - 0% Grade 9 - 0% Grade 10 - 0% Grade 11 - 0% Grade 12 - 0%					100%
0%	20%	40%	60%	80%	100%

Note: Multiple answers per participant possible. Percentages added may exceed 100 since a participant may select more than one answer for this question.

Responses		Count	0
anguage Arts		5	339
Mathematics		0	0'
Science		2	139
Social Studies		2	139
Foreign Languages		0	00
Art, Music, Other Performing Arts		2	139
Special Education		1	79
English Language Learners		1	79
Physical Education		1	79
Career/Vocational		0	09
Not Applicable		1	79
Other (Please specify)		2	139
Total Unique Responses		15	
Total Responses		17	
2		(N=15)
Language Arts -	33%		
Mathematics - 0%			
Science 13%			
Social Studies- 13%			
Foreign Languages - 0%			
Art, Music, Other Performing Arts - 13%			
Special Education - 7%			
English Language Learners 7%			
Physical Education - 7%			
Career/Vocational 0%			
Not Applicable - 7%			
Other (Please specify) - 13%			
0% 20%	40% 60%	80%	× 100%
0.2/ 0.2/	60°/	000	/ 10/9/

Note: Multiple answers per participant possible. Percentages added may exceed 100 since a participant may select more than one answer for this question.



Responses				Count	%
Less than 1 year				4	19%
1 to 2 years				1	5%
3 to 5 years				2	10%
6 to 10 years				4	19%
More than 10 years				10	48%
Total Responses				21	
Less than 1 year- 1 to 2 years- 3 to 5 years- 6 to 10 years-	19%				
More than 10 years -		48%			
] 0%	20%	40%	60%	80%	100%

Which of the following best descr	ibes your race	e/ethnicity?					
Responses				Co	ount		%
Asian					0		0%
Native Hawaiian or Pacific Islander					0		0%
Black or African American					2		10%
Multi-Racial					1		5%
Hispanic or Latino					4		19%
White					14		67%
American Indian and Alaska Native					0		0%
Total Responses					21	=21)	
Asian - Native Hawaiian or Pacific Islander - Black or African American- Multi-Racial - Hispanic or Latino- White - American Indian and Alaska Native -	0% 10% 5% 19%			67%			
01	% 20	0% 40	%	60%	80%	100)%